

Characterization of bacterial communities during bovine raw milk and artisanal uncooked pressed cheese production: Implications for dairy products safety and quality

Alisia Chiadò Rana, Charlotte Valat, Géraldine Cazeau, Kevin Bethune, Vincent Chochois, Corinne Teyssier

▶ To cite this version:

Alisia Chiadò Rana, Charlotte Valat, Géraldine Cazeau, Kevin Bethune, Vincent Chochois, et al.. Characterization of bacterial communities during bovine raw milk and artisanal uncooked pressed cheese production: Implications for dairy products safety and quality. 13th European Farmhouse and Artisan Cheese & Dairy Meeting, Oct 2023, Grangeneuve, Switzerland. Poster. anses-04416932

HAL Id: anses-04416932 https://anses.hal.science/anses-04416932v1

Submitted on 1 Feb2024

HAL is a multi-disciplinary open access archive for the deposit and dissemination of scientific research documents, whether they are published or not. The documents may come from teaching and research institutions in France or abroad, or from public or private research centers. L'archive ouverte pluridisciplinaire **HAL**, est destinée au dépôt et à la diffusion de documents scientifiques de niveau recherche, publiés ou non, émanant des établissements d'enseignement et de recherche français ou étrangers, des laboratoires publics ou privés.

CHARACTERIZATION OF BACTERIAL COMMUNITIES DURING BOVINE RAW MILK AND ARTISANAL UNCOOKED PRESSED CHEESE PRODUCTION: IMPLICATION FOR DAIRY PRODUCTS SAFETY AND QUALITY

Alisia Chiadò Rana¹, Charlotte Valat², Géraldine Cazeau², Kevin Béthune³, Vincent Chochois³, Corinne Teyssier¹

¹Qualisud, Univ Montpellier, CIRAD, Avignon Université, Institut Agro, IRD, Univ de La Réunion, Montpellier, France ²Unité Epidémiologie et Appui à la Surveillance, ANSES Laboratoire de Lyon - Université de Lyon, Lyon, France

³CIRAD, UMR Qualisud, F-34398 Montpellier, France. Qualisud, Univ Montpellier, Avignon Université, CIRAD, Institut Agro, IRD, Université de La Réunion, Montpellier, France alisia.chiado-rana@umontpellier.fr; charlotte.valat@anses.fr; geraldine.cazeau@anses.fr; kevin.bethune@cirad.fr; vincent.chochois@cirad.fr; corinne.teyssier@umontpellier.fr

INTRODUCTION

The link between the composition of bacterial communities and the potential contamination of dairy products by bacterial pathogens remains unclear (1). The sources of bacterial contamination of artisanal uncooked pressed cheese (UPC) and the risk factors during farming, milking and



processing require further investigation.

OBJECTIVES

- I. Profile the bacterial microflora on contact surfaces and within UPC;
- Pinpoint farming and production practices impacting the bacterial microflora and the hygienic quality of raw milk and UPC;
- Evaluate the influence of contact surface's bacterial communities on hygienic quality of UPC.

MATERIALS AND METHODS

Farming practices






Hygienic quality



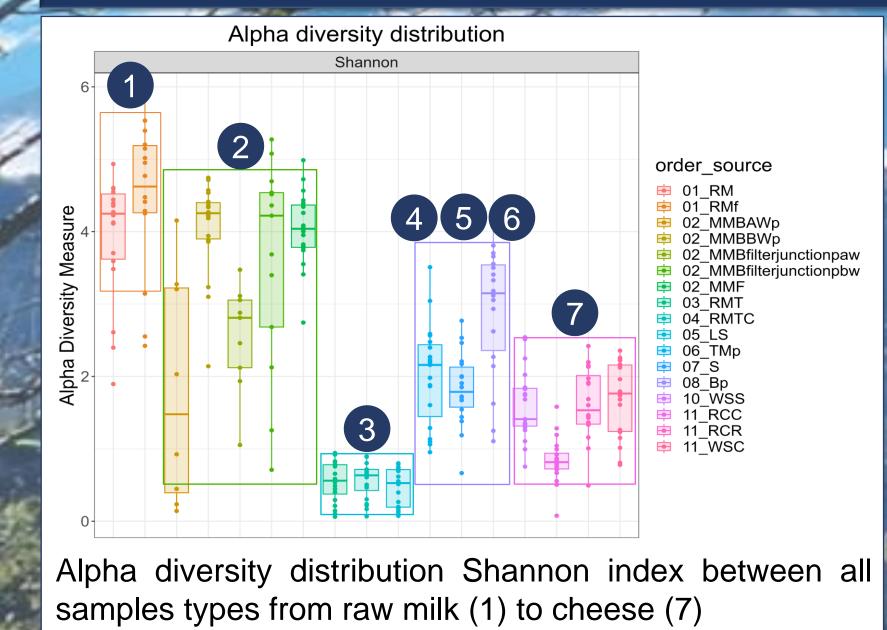
- Salmonella spp.
- Listeria monocytogenes
- Enterohemorrhagic E. coli (EHEC)







RESULTS



Alpha diversity distribution Shannon case control 🖻 Ca Со Alpha diversity distribution Shannon index between

case farms (red) and control farms (blue) in all samples p = 0.063

Farming and transformation practices (survey analysis)

Significant variables between case and control farms:

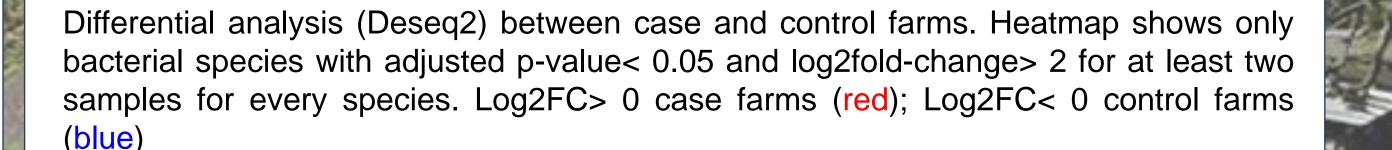
- **Delay in cheese washing:**
- mean case 4.5 days < mean control 5.5 days
- *p*= 0.028
- Use of vaccinations other than the required ones:
- control farms used vaccinations more than case
- *p*= 0.069

• Ripening time (cellar):

- mean case 8.7 days < mean control 12.3 days
- *p*= 0.087



Heatmap differential analysis (log2FC) 3.2 Acinetobacter ursingii -3.0 -2.5 Bacteroidales S24-7_group_Species Citrobacter freundii -5.1 Empedobacter falsenii 2.3 3.9 -3.4 -4.1 -4.8 Enterococcus faecium -4.4 -3.4 Marinomonas arctica -2.6 5.8 6.3 5.8 Pseudomonas azotoformans 4.3 5.3 Streptococcus equinus 3.2 Streptococcus sp. 2.4 Thermotogota Species 4.6 4.5 raw_milk BW whey BV cur Log2FC<0 control (4) 6 7 (3)2 Log2FC>0 case



CONCLUSIONS

- The study pointed out high bacterial diversity in raw milk, milk filters, and all contact surfaces. Diversity was reduced after starters addition.
- Samples from control farms showed higher diversity compared to case farms.
- The comparison between case and control farms illustrated significant factors (delay in cheese washing, additional vaccination and ripening time).
- Some bacterial species were associated mainly to control farms (e.g. Citrobacter freundii, Marinomonas arctica) or case farms (e.g. Acinetobacter ursingii, Pseudomonas azotoformans) depending on the analysed sample type. Further analyses should be done to analyze the correlations between these bacterial species and the variables related to farming and/or production practices.
- A further sampling campaign was carried out in summer 2023. Analysis are ongoing and results will be integrated to the previous one of the winter campaign.

REFERENCES

(1) Martin, N. H., Evanowski, R. L., & Wiedmann, M. (2023). Invited review: Redefining raw milk microbiological parameters to ensure high-quality processed dairy products. Journal of Dairy Science, 106(3), 1502–1517. https://doi.org/10.3168/jds.2022-22416

(2) Meola, M., Rifa, E., Shani, N., Delbès, C., Berthoud, H., & Chassard, C. (2019). DAIRYdb: A manually curated reference database for improved taxonomy annotation of 16S rRNA gene sequences from dairy products. BMC Genomics, 20(1), 560. https://doi.org/10.1186/s12864-019-5914-8

Farmhouse and

Artisan Cheese & Dairy Producers European Network



Grangeneuve, Switzerland 11 – 13 October 2023





A REAL PROPERTY AND A REAL